

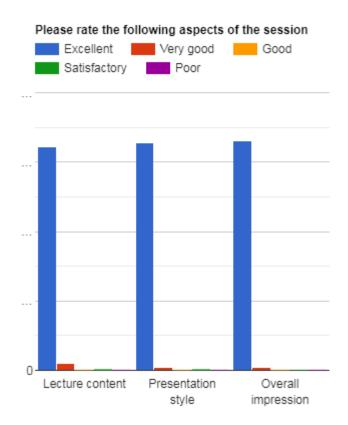
Summary Feedback

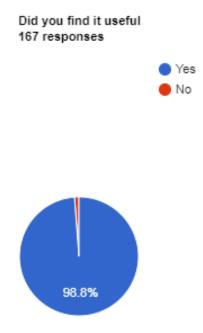
ST1: Two Year Teaching Programme

Session 7.1 GIT:
Mastering Plain X-Ray Abdomen & Viva Cases
(14th April 2022)
Delivered By:
(Sami Khan)

Summary Points:

- ST1-ST4 teaching session 7.1: 3 hours teaching time
- Total Attendees: 486 from 29 Countries (Bahamas, Bangladesh, Canada, China, Czech Republic, Dominica, Egypt, Hong Kong, India, Iraq, Ireland, Kenya, Kuwait, Malaysia, Myanmar, Nigeria, Oman, Pakistan, Poland, Saudi Arabia, South Africa, Sri Lanka, Sudan, Turkey, UAE, UK, Yemen, Zambia, Zimbabwe).
- Total feedback received from 167 participants





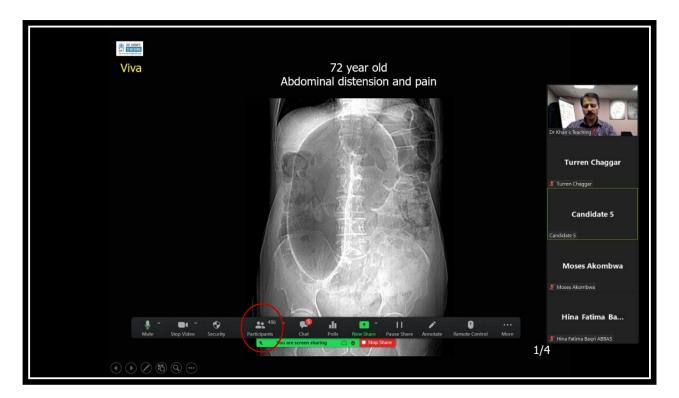
Testimonials

- Very rich session with excellent review of the viewing protocol (UK).
- Excellent talk by Dr. Khan. Very informative for even non-radiologists (UK).
- Excellent talk that is best learning for 3rd world countries (Pakistan).
- Very wonderful efforts by Sir Sami to make students understand basics and the way he deals everyone with patience is matchless (Pakistan).
- Great initiative (India).
- Excellent teaching sessions by Dr Khan and his Brilliant team (Pakistan).
- Awesome teaching (Iraq).
- Excellent in everything (Egypt).
- Excellent platform to learn radiology (UAE).
- Superb and detailed explanation! (Myanmar).
- Very informative and useful (Pakistan).
- It's a wonderful platform, Best teacher (Pakistan).
- Excellent as usual (Egypt).
- Definitely worth attending!! (UK).
- "Thank you so much, Sir Sami Khan you are invaluable sir" (Pakistan).
- Excellent information (Pakistan).
- Very helpful (UAE).
- Outstanding (Pakistan).
- Excellent lecture (Algeria).
- Nice teaching (Pakistan).
- Excellent, highly recommend (UK).
- Very elaborate session, good teaching especially radiographs (Pakistan).
- Very informative (Pakistan).
- Thanks a lot sir for another excellent session, as usual (Pakistan).
- Outstanding (Pakistan).
- Lovely lecture (Kenya).

Session 7.1: GIT - Mastering Plain X-Ray Abdomen & Viva Cases

- 10/10. Keep going sir.
- Excellent practical tips (Egypt).
- Excellent teaching session (Pakistan).
- Superb (Pakistan).
- The lecture was great (Kenya).
- Perfect! (UK).
- Excellent teaching sessions (Pakistan).
- Excellent session (Pakistan).
- Very good detailed explanation (UK).
- The systematic teaching from the basics of radiology (Nigeria).
- Excellent theory material with images (Pakistan).
- Over all good (Pakistan).
- From basic to high end knowledge (Pakistan).
- Everything went well (India).
- I liked Dr khan beautiful concepts (Pakistan).
- Teaching method of starting from basic is quite good for beginners (Pakistan).
- Dr. Sami's way of teaching (Pakistan).
- Excellent description (Pakistan).
- Very detailed lecture (Oman).
- Superb Teaching (Pakistan).
- Good cases and explanation (UK).
- Every aspect was useful (Pakistan).
- Great review of anatomy and basic principles before showing pathology (UK).
- I liked the films and Dr. Sami 's way fo teaching (Pakistan).
- I love the session (Pakistan).
- I liked the way Dr. Sami explained the images in detail with signs and showed a check list to follow (Pakistan).
- Really helpful for daily reporting of acute abdomen cases (Pakistan).
- Perfect coverage (UK).
- Brilliantly describing the abdomen films (Pakistan).

Session 7.1: GIT - Mastering Plain X-Ray Abdomen & Viva Cases





======XX======XX========